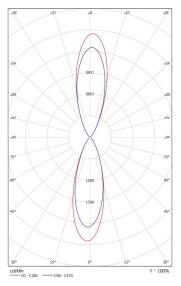




35 DEGREE



BEAMA BRASS UP & DOWN

GU10

FEATURES:

- Australian designed & manufactured low glare accent up/down wall light or ambient up/down
- Extruded brass, mill finish may come with some imperfections, will gracefully patina over time revealing an honest elegance
- LED lamp/PAR16 LED GU10 240V, offers various lamp options
- Fixed wall light
- Lumen options up to 700lm
- No remote driver required
- Dimmable
- COB/12V MR16 versions available with remote driver on request
- Serviceable IP20 wall light
- Ideal for residential/ hospitality and commercial applications
- IES files available on request

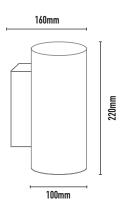
COLOURS:

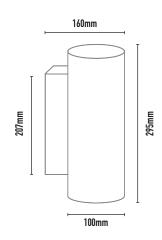
Custom

Brass

-5

Inner ring and mounting plate standard as black





CODE	LAMP TYPE	WATTAGE	LUMENS	COLOUR TEMP	BEAM°	CRI	DIMENSIONS
BMW1-9	PAR16	2 x 8.5W	660/670/680	2700K/3000K/4000k	35°	80/90/90	220mm length x 145mm x 100 dia
BMW2-9	PAR16	2 x 8.5W	660/670/680	2700K/3000K/4000k	35°	80/90/90	295mm length x 145mm x 100 dia
BMW3-9	2x E27	Non Various		SPECIFY	00 0 0 0 0 0 0 0 0 0 0 0 0 0 0 0 0 0 0	SPECIFY	295mm length x 145mm x 100 dia

www.massonforlight.com.au

email: sales@massonforlight.com.au

^{*} Masson For Light reserves the right to make dimensional, design and technical alterations without prior notice.